

TS-M2M-0035v3.0.0

oneM2M 技術仕様書 OSGi とのインターワーク

oneM2M Technical Specification OSGi Interworking

2019年06月28日制定

-般社団法人 情報通信技術委員会

THE TELECOMMUNICATION TECHNOLOGY COMMITTEE



本書は、一般社団法人情報通信技術委員会が著作権を保有しています。 内容の一部又は全部を一般社団法人情報通信技術委員会の許諾を得ることなく複製、 転載、改変、転用及びネットワーク上での送信、配布を行うことを禁止します。 TS-M2M-0035v3.0.0

oneM2M 技術仕様書-OSGi とのインターワーク [oneM2M Technical Specification - OSGi Interworking]

<参考> [Remarks]

1. 英文記述の適用レベル [Application level of English description]

適用レベル [Application level]: E2

本標準の本文、付属資料および付録の文章および図に英文記述を含んでいる。

[English description is included in the text and figures of main body, annexes and appendices.]

2. 国際勧告等の関連 [Relationship with international recommendations and standards]

本標準は、oneM2M で承認された Technical Specification 0035V3.0.0 に準拠している。

[This standard is standardized based on the Technical Specification 0035 (V3.0.0) approved by oneM2M.]

3. 上記国際勧告等に対する追加項目等 [Departures from international recommendations]

原標準に対する変更項目 [Changes to original standard]

原標準が参照する標準のうち、TTC 標準に置き換える項目。

[Standards referred to in the original standard, which are replaced by TTC standards.]

原標準が参照する標準のうち、それらに準拠した TTC 標準等が制定されている場合は自動的に 最新版 TTC 標準等に置き換え参照するものとする。

[Standards referred to in the original standard should be replaced by derived TTC standards.]

4. 工業所有権 [IPR]

本標準に関わる「工業所有権等の実施の権利に係る確認書」の提出状況は、TTCホームページによる。 [Status of "Confirmation of IPR Licensing Condition" submitted is provided in the TTC web site.]

5. 作成専門委員会 [Working Group]

oneM2M 専門委員会 [oneM2M Working Group]



ONEM2M TECHNICAL SPECIFICATION		
Document Number	TS-0035-V3.0.0	
Document Name:	OSGi Interworking	
Date:	2019-04-24	
Abstract:	The document defines principles and guidelines on interworking OSGi based devices and gateways to oneM2M system.	
Template Version: January 2017 (Do not modify)		

The present document is provided for future development work within oneM2M only. The Partners accept no liability for any use of this specification.

The present document has not been subject to any approval process by the oneM2M Partners Type 1. Published oneM2M specifications and reports for implementation should be obtained via the oneM2M Partners' Publications Offices.

About oneM2M

The purpose and goal of oneM2M is to develop technical specifications which address the need for a common M2M Service Layer that can be readily embedded within various hardware and software, and relied upon to connect the myriad of devices in the field with M2M application servers worldwide.

More information about one M2M may be found at: http://www.oneM2M.org

Copyright Notification

© 2019, oneM2M Partners Type 1 (ARIB, ATIS, CCSA, ETSI, TIA, TSDSI, TTA, TTC).

All rights reserved.

The copyright extends to reproduction in all media.

Notice of Disclaimer & Limitation of Liability

The information provided in this document is directed solely to professionals who have the appropriate degree of experience to understand and interpret its contents in accordance with generally accepted engineering or other professional standards and applicable regulations. No recommendation as to products or vendors is made or should be implied.

NO REPRESENTATION OR WARRANTY IS MADE THAT THE INFORMATION IS TECHNICALLY ACCURATE OR SUFFICIENT OR CONFORMS TO ANY STATUTE, GOVERNMENTAL RULE OR REGULATION, AND FURTHER, NO REPRESENTATION OR WARRANTY IS MADE OF MERCHANTABILITY OR FITNESS FOR ANY PARTICULAR PURPOSE OR AGAINST INFRINGEMENT OF INTELLECTUAL PROPERTY RIGHTS. NO oneM2M PARTNER TYPE 1 SHALL BE LIABLE, BEYOND THE AMOUNT OF ANY SUM RECEIVED IN PAYMENT BY THAT PARTNER FOR THIS DOCUMENT, WITH RESPECT TO ANY CLAIM, AND IN NO EVENT SHALL oneM2M BE LIABLE FOR LOST PROFITS OR OTHER INCIDENTAL OR CONSEQUENTIAL DAMAGES. oneM2M EXPRESSLY ADVISES ANY AND ALL USE OF OR RELIANCE UPON THIS INFORMATION PROVIDED IN THIS DOCUMENT IS AT THE RISK OF THE USER.

Contents

1	Scope	4
2 2.1	References	
2.2	Informative references	
3	Abbreviations	4
4	Conventions	5
5	OSGi Interworking General Architecture	5
5.1	OSGi Interworking Architecture	
6	Mapping of OSGi DAL	6
6.1	Introduction	6
6.2	Device service	<i>6</i>
6.3	Function service	7
6.3.1	Introduction	7
6.3.2	BooleanControl Function	8
6.3.3	BooleanSensor Function	8
6.3.4	MultiLevelControl Function	9
6.3.5	MultiLevelSensor Function	9
6.3.6	Meter Function	10
6.3.7	Alarm Function	10
6.3.8	Keypad Function	10
6.3.9	WakeUp Function	10
6.4	Device service procedure	10
6.5	Function service procedure	11
Histo	nrv	13

1 Scope

The present document defines principles and guidelines on how to interwork devices and gateways that comply to the OSGi framework to the oneM2M system. The interworking includes service exposure between an OSGi device or gateway and the oneM2M system. With the interworking, OSGi defined services can be made available by oneM2M defined resources. As a result, by making requests to oneM2M resources, applications can access the services provided by OSGi devices or gateways.

2 References

2.1 Normative references

References are either specific (identified by date of publication and/or edition number or version number) or non-specific. For specific references, only the cited version applies. For non-specific references, the latest version of the referenced document (including any amendments) applies.

The following referenced documents are necessary for the application of the present document.

[1] oneM2M TS-0023: "Home Appliances Information Model and Mapping".

[2] oneM2M TS-0033: "Proximal IoT Interworking".

NOTE: Available at http://www.onem2m.org/technical/published-drafts.

2.2 Informative references

References are either specific (identified by date of publication and/or edition number or version number) or non-specific. For specific references, only the cited version applies. For non-specific references, the latest version of the referenced document (including any amendments) applies.

The following referenced documents are not necessary for the application of the present document but they assist the user with regard to a particular subject area.

[i.1] oneM2M Drafting Rules.

NOTE: Available at http://www.onem2m.org/images/files/oneM2M-Drafting-Rules.pdf.

[i.2] OSGi Residential.

NOTE: Available at https://osgi.org/download/r6/osgi.residential-6.0.0.pdf.

3 Abbreviations

For the purposes of the present document, the following abbreviations apply:

DAL Device Abstraction Layer
AE Application Entity
CSE Common Services Entity
SDT Smart Device Template
DMT Device Management Tree
IPE Interworking Proxy Entity

HAIM Home Appliance Information Model

UID Unique Identifier
UIDS Unique Identifiers
TS Technical Specification

4 Conventions

The key words "Shall", "Shall not", "May", "Need not", "Should", "Should not" in this document are to be interpreted as described in the oneM2M Drafting Rules [i.1].

5 OSGi Interworking General Architecture

5.1 OSGi Interworking Architecture

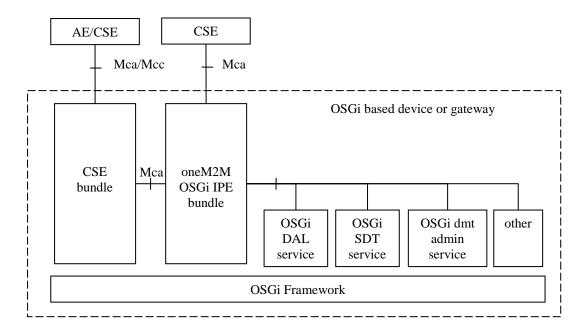


Figure 5-1: OSGi Interworking Architecture

OSGi Interworking is to interwork services provided by an OSGi based device or gateway to oneM2M entities which may be an AE or CSE. The OSGi services may include an OSGi defined DAL (Device Abstraction Layer) service, SDT (Smart Device Template) service, DMT (device management tree) admin service, other standardized services or proprietary services. The oneM2M-OSGi IPE bundle is in charge of the interworking of OSGi services to oneM2M resources and vice versa.

The IPE bundle maps the invocation of the OSGi services and changes of state of oneM2M resources. If the OSGi based device or gateway hosts a CSE bundle, the IPE interacts with the CSE bundle internally. The OSGi based device or gateway interacts with the other oneM2M entities through Mca or Mcc reference point. If the OSGi based device or gateway does not host a CSE bundle, the IPE interacts with the CSE through a network interface.

The principle of how the interworking should be done shall follow the definition in oneM2M TS-0033 [2] proximal IoT interworking. For devices described by HAIM (Home Appliance Information Model) in oneM2M TS-0023 [1], *<flexContainer>* resources shall be used to represent the OSGi services. oneM2M also allows the transparent interworking of OSGi services through *<container>* resources, *<AE>* resources and *<node>* resources as defined in oneM2M TS-0033 [2].

6 Mapping of OSGi DAL

6.1 Introduction

The OSGi DAL (Device Abstraction Layer) [i.2] is an OSGi defined service to unify interfaces for accessing devices. By using the OSGi DAL, application developers do not need to deal with protocol details to interact with different types of devices such as sensors, actuators, etc.

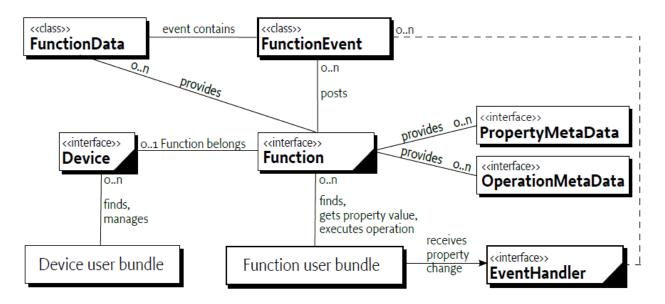


Figure 6.1-1: OSGi DAL [i.2]

OSGi DAL is comprised of several services:

- Device: represents the registered device in the OSGi framework. The device service contains properties
 describing the device's metadata and context information. The device service has one or more function
 services.
- Function: represents the function provided by the device. The function could be data reporting or actuating. The function provides a set of FunctionData, properties and operations. A property is the data information that can be accessed by the application. An operation is the interface that can be invoked by an application to trigger a certain procedure. The function also posts FunctionEvent.
- FunctionEvent: represents the asynchronous event of the function. Once the event is triggered, the event is handled by the registered event handler.
- FunctionData: represents the data structure that contains the property and metadata of the function.
- PropertyMetadata: represents the metadata of the function property.
- OperationMetadata: represents the metadata of the function operation.

6.2 Device service

The device service defined by OSGi DAL maps to a oneM2M NoDN and is represented as a specialized *<flexContainer>* resource and a *<node>* resource.

The OSGi device service itself shall be mapped to a specialized *<flexContainer>* resource of a specific device model that the OSGi device service instance represents. The properties of an OSGi device service shall be mapped to the attributes of the *<flexContainer>* resource, the *<node>* resource, and its child *[deviceInfo]* resource.

Once an OSGi device service is registered at the OSGi framework, the IPE shall be responsible for acquiring all OSGi device service properties and other related services (such as OSGi function services) and creating the corresponding resources on the oneM2M CSE.

Upon the registration of an OSGi device service, the IPE should create a <node> resource and a [deviceInfo] specialization as the child resource of the <node> resource. The IPE should also create one <flexContainer> resource with specialized mandatory [customAttribute] as a 'nodeLink' attribute, which links to a <node> resource that is hosted on the same hosting CSE of the <flexContainer>. The mapping between OSGi device and oneM2M resources shall be as follows.

Table 6.2-1: Mapping of OSGi device service to oneM2M resources

OSGi	oneM2M	Description
OSGi device service	<node> resource,</node>	The <node>, [deviceInfo] and <flexcontainer></flexcontainer></node>
	[deviceInfo] resource,	resources are created upon the available of OSGi
	<pre><flexcontainer> resource</flexcontainer></pre>	device service.
SERVICE_UID property	See description	Maps to the resourceID of the <flexcontainer></flexcontainer>
		allocated by the Hosting CSE, however the value
		does not need to be same. The mapping between
		SERVICE_UID and resourceID is maintained by IPE
		internally.
SERVICE_REFERENCE	See description	Reference device maps to the sub-device defined in
_UIDS property		oneM2M. Therefore, the reference device in OSGi is
		mapped to the hierarchical relationship of
		<pre><flexcontainer> resources.</flexcontainer></pre>
SERVICE_DRIVER	areaNwkType attribute of	Service driver maps to the area network type.
property	[areaNwkInfo] resource	
SERVICE_NAME	resourceName attribute of	The SERVICE_NAME is used to request resource
property	<pre><flexcontainer> resource</flexcontainer></pre>	name of <flexcontainer> resource.</flexcontainer>
SERVICE_STATUS	See description	Is maintained by lifecycle management of
property		<pre><flexcontainer> resources. The <flexcontainer></flexcontainer></flexcontainer></pre>
		resource should only be created if the
		SERVICE_STATUS of the OSGi device is
		STATUS_ONLINE.
SERVICE_STATUS_DET	See description	The status is not visible to oneM2M. The IPE will
AIL property		monitor the status change and reflect the status
		change in the lifecycle management of the
		<pre><flexcontainer> resource.</flexcontainer></pre>
SERVICE_HARDWARE_	manufacturer attribute of	-
VENDOR property	[deviceInfo] resource	
SERVICE_HARDWARE_	hwVersion attribute	-
VERSION property	[deviceInfo] resource	
SERVICE_FIRMWARE_	labels attribute of	-
VENDOR property	[deviceInfo] resource	
SERVICE_FIRMWARE_	fwVersion attribute of	-
VERSION property	[deviceInfo] resource	
SERVICE_TYPES	deviceType attribute of	-
property	[deviceInfo] resource	
SERVICE_MODEL	model attribute of	-
property	[deviceInfo] resource	
SERVICE_SERIAL_NUM	deviceLabel attribute of	-
BER property	[deviceInfo] resource	

6.3 Function service

6.3.1 Introduction

An OSGi function service maps to a specialized *<flexContainer>* resource that correspond to a moduleClass specified in oneM2M TS-0023 [1]. An OSGi function service may be mapped to different *<flexContainer>*s that correspond to different moduleClasses depending on the OSGi device service that the OSGi function service belongs to.

Table 6.3.1-1: Mapping of OSGi function to oneM2M resources

OSGi	oneM2M	Description
OSGi function service	moduleClass	The function service is mapped to moduleClass
	<pre><flexcontainer> resource</flexcontainer></pre>	<flexcontainer>.</flexcontainer>
SERVICE_UID property	See description	Maps to resourceID of <i><flexcontainer></flexcontainer></i> resource.
		The resourceID is allocated by Hosting CSE. The
		mapping relationship is maintained by IPE internally.
SERVICE_TYPE property	See description	Maps to containerDefinition of <flexcontainer></flexcontainer>
		resource and is maintained by IPE.
SERVICE_VERSION	labels attribute of the	Versioning information of the OSGi service is
property	<pre><flexcontainer> resource</flexcontainer></pre>	mapped to <i>labels</i> attribute of the <i><flexcontainer></flexcontainer></i>
		resource.
SERVICE_DEVICE_UID	See description	Maintained by the parent-child relationship of device
property		model <flexcontainer> and moduleClass</flexcontainer>
		<flexcontainer></flexcontainer>
SERVICE_REFERENCE_	labels attribute of the	Mappes to the <i>labels</i> attribute of the <i><flexcontainer></flexcontainer></i>
UIDS property	<pre><flexcontainer> resource</flexcontainer></pre>	resource.
SERVICE_DESCRIPTION	labels attribute of	The description of the service maps to the labels
property	<pre><flexcontainer> resource</flexcontainer></pre>	attribute of <flexcontainer> resource.</flexcontainer>
SERVICE_OPERATION_N	<pre><flexcontainer> resource</flexcontainer></pre>	
AMES property	for action	
SERVICE_PROPERTY_N	<pre><flexcontainer> resource</flexcontainer></pre>	
AMES property	for property	

6.3.2 BooleanControl Function

BooleanControl function is used for switch-type of device functions like a light, door, window or power socket. It maps to the binarySwitch *<flexContainer>* that is a moduleClass.

Table 6.3.2-1: Mapping of BooleanControl function to binarySwitch moduleClass

OSGi	oneM2M	Description
inverse	toggle	Toggle the switch.
setTrue	Update the <i>powerState</i> to	
	true	
setFalse	Update the powerState to	
	false	
data	powerState	The current state of the switch

6.3.3 BooleanSensor Function

BooleanSensor function is used to report the data of a device function such as a light, door, window or power socket. It maps to several different *<flexContainer>* resources that are moduleClass. It is based on the device type which determines the specialization of *<flexContainer>* to be mapped to.

Table 6.3.3-1: Mapping of BooleanSensor function to binarySwitch moduleClass

OSGi	oneM2M	Description
data	powerState	

Table 6.3.3-2: Mapping of BooleanSensor function to doorLock moduleClass

OSGi	oneM2M	Description
data	doorLock	

Table 6.3.3-3: Mapping of BooleanSensor function to boiler moduleClass

OSGi	oneM2M	Description
data	status	

Table 6.3.3-4: Mapping of BooleanSensor function to waterSensor moduleClass

OSGi	oneM2M	Description
data	alarm	

6.3.4 MultiLevelControl Function

The MultiLevelControl Function maps to different moduleClass depending on the device type.

Table 6.3.4-1: Mapping of MultiLevelControl function to brightness moduleClass

OSGi	oneM2M	Description
data	brightness	

Table 6.3.4-2: Mapping of MultiLevelControl function to foaming moduleClass

OSGi	oneM2M	Description
data	foamingStrength	

6.3.5 MultiLevelSensor Function

The MultiLevelSensor Function maps to different moduleClass depending on the device type.

Table 6.3.5-1: Mapping of MultiLevelControl function to height moduleClass

OSGi	oneM2M	Description
data	height	

Table 6.3.5-2: Mapping of MultiLevelControl function to weight moduleClass

OSGi	oneM2M	Description
data	weight	

Table 6.3.5-3: Mapping of MultiLevelControl function to liquidRemaining moduleClass

OSGi	oneM2M	Description
data	liquidRemaining	

Table 6.3.5-4: Mapping of MultiLevelControl function to brightness moduleClass

OSGi	oneM2M	Description
data	brightness	

Table 6.3.5-5: Mapping of MultiLevelControl function to foaming moduleClass

OSGi	oneM2M	Description
data	foamingStrength	

6.3.6 Meter Function

The Meter Function maps to different moduleClass depending on the device type.

Table 6.3.6-1: Mapping of Meter function to energyConsuption moduleClass

OSGi	oneM2M	Description
current	roundingEnergyConsumption	
total	absoluteEnergyConsumption	

6.3.7 Alarm Function

The Alarm Function maps to different moduleClass depending on the device type.

Table 6.3.7-1: Mapping of Alarm function to motionSensor moduleClass

OSGi	oneM2M	Description
alarm	alarm	

Table 6.3.7-2: Mapping of Alarm function to smokeSensor moduleClass

OSGi	oneM2M	Description
alarm	alarm	

Table 6.3.7-3: Mapping of Alarm function to temperatureAlarm moduleClass

OSGi	oneM2M	Description
alarm	alarm	

Table 6.3.7-4: Mapping of Alarm function to waterSensor moduleClass

OSGi	oneM2M	Description
alarm	alarm	

6.3.8 Keypad Function

The Keypad Function maps to keypad moduleClass of oneM2M.

Table 6.3.8-1: Mapping of Keypad function to keypad moduleClass

OSGi	oneM2M	Description
key	keyNumber	

6.3.9 WakeUp Function

This Function currently has no corresponding moduleClass in oneM2M.

6.4 Device service procedure

The IPE is responsible for monitoring the OSGi Device service and synchronizing the properties of the Device service to attributes of the oneM2M resources.

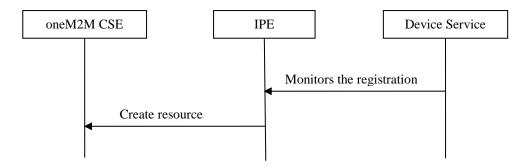


Figure 6.4-1: Procedure of registering Device service

The mapping of resources shall follow the definition in oneM2M TS-0033 [2] proximal IoT interworking. Depending on the available properties of the Device service, <*node*> resource, <*AE*> resource, <*container*> resource or <*flexContainer*> resource may be used to represent the Device service.

6.5 Function service procedure

The IPE is responsible for monitoring the Function property and synchronizing the change of the property to oneM2M resources. The IPE is also responsible for monitoring the update of the oneM2M resource that corresponds to the Function operation. Upon receiving the request targeting the resource, the IPE shall invoke the corresponding Function operation.

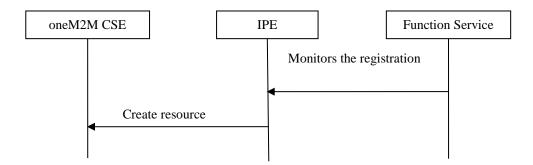


Figure 6.5-1: Procedure of registering function service

Monitors the registration: The IPE monitors the registration of the Function service to the OSGi framework.

Create resource: The IPE creates the corresponding resource to the oneM2M CSE.

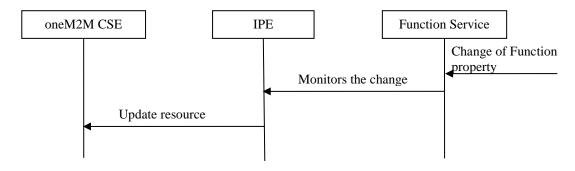


Figure 6.5-2: Procedure of changing function property

Change of Function property: The Function property may be changed due to various reasons such as hardware triggered break, sensor change, local application change etc.

Monitors the change: The IPE monitors the change by subscribing to the eventable properties, acquiring the property periodically or by some other internal call back functions.

Update the resource: The IPE updates the corresponding resource of the Function.

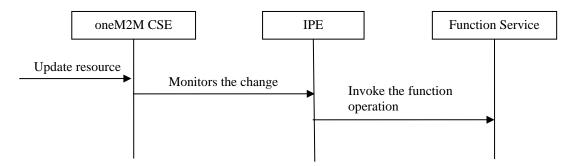


Figure 6.5-3: Procedure of invoking function operation

Update resource: The oneM2M CSE receives update requests from applications to update the resource that corresponds with the Function service.

Monitors the change: The IPE monitors the change by subscribing to the resource and receiving notifications or polling etc.

Invoke the function operation: The IPE invokes the function operation provided by the Function service.

History

Publication history		
V3.0.0	April 2019	Release 3 - Publication